NOBANIS – Invasive Alien Species Fact Sheet

Azolla filiculoides

Author of this species fact sheet:

Dipl.-Biol. Andreas Hussner, Heinrich-Heine-Universität Düsseldorf, Abt. Geobotanik Universitätsstraße 1, 40225 Düsseldorf, Tel.: 0049-211-8113683, <u>Andreas.Hussner@uni-duesseldorf.de</u>

Bibliographical reference – how to cite this fact sheet:

Hussner, Å. (2010): NOBANIS – Invasive Alien Species Fact Sheet – *Azolla filiculoides*. – From: Online Database of the European Network on Invasive Alien Species – NOBANIS <u>www.nobanis.org</u>, Date of access x/x/201x.

Species description

Scientific name: Azolla filiculoides Lam. 1783, Azollaceae

Synonyms: Azolla caroliniana Willd., Azolla rubra R.Br., Azolla japonica Franch. & Sav., Azolla arbuscula Desv., Azolla filiculoides var. rubra Lam. (R.Br.) Strasb., Azolla magellanica Wild., Azolla squamosa Molina.

Some scientists consider *A. caroliniana*, *A. japonica* and *A. rubra* as independent species. **Common names:** Large mosquito fern (GB), red water fern (GB), Großer Algenfarn (DE), andemadsbregne (DK), Azolla karolinska (PL), šakotoji azolė (LT), Grote kroosvaren (NL), andematbregne (NO), mossbräken (SE), limaskasaniainen (FI).



Fig. 1 and 2. Single plants of Azolla filiculoides, photos by A. Hussner.




Fig. 3 and 4. Thin and dense mats of *Azolla filiculoides*, photos by A. Hussner.




Fig. 5. *Azolla filiculoides* plants in a heated pond in winter; the plants become red with an increasing distance from the heater, photo by A. Hussner.

Species identification

A. filiculoides is a heterosporous, up to 2.5 (10) cm large floating fern (Figs. 1-5). *Azolla* plants are polygonal or triangular in shape (Lumpkin and Plucknett 1980). The sporophytes consist of two-lobed leaves and rhizomes. The lower lobes of the leaves are usually larger than the upper. Svenson (1944) described the lower lobes as so adapted for floating the plant, that only the lower surface of these lower lobes comes in contact with water.

The plants are dark green to reddish and float on the water surface, either individually or in mats, which can reach a thickness of up to 20 cm (McConnachie *et al.* 2004). A characteristic of the genus *Azolla* is the symbiotic relationship with the nitrogen-fixing blue-green alga *Anabaena azollae*. When *A. filiculoides* plants are exposed to strong sunlight they obtain a red colour. The same occurs in wintertime. In shade they always remain green (Moore 1953, Janes 1998a). Janes (1998a) described three different phenotypes of *A. filiculoides* under different habitat and climate conditions.

Native range

A. filiculoides is native to warm temperate and subtropical America through Western North America (including Alaska). West (1953) described *A. filiculoides* furthermore as a species which in former times was native to Europe (Ekman 1998, 1999, O'Brien and Jones 2003), but died out during the last Ice Ages.

Alien distribution

History of introduction and geographical spread

A. filiculoides has actually become a cosmopolitan plant, with occurrences in South Africa (Hill and Cilliers 1999, Gratwicke and Marshall 2001, McConnachie *et al.* 2003, 2004), Asia (Ahmad 1941, 1943, Kitoh *et al.* 1993), Australia, South-, Central- and North America (Svenson 1944), South-, West-, Central- and North Europe (West 1953, Birkenbeil 1974, Bernhardt 1991, Kohler 1995, Ferreira *et al.* 1998, Janes 1998a, b, Hussner and Lösch 2005) and Scandinavia (Rune and Jørgensen 1997). The species was introduced to Europe in 1880 near Bordeaux (West 1953). First plants were reported from France, and since then the species spread to nearly the whole of Europe with a main occurrence in Atlantic-Mediterranean regions.

Pathways of introduction

A. filiculoides is able to reach new regions by waterfowls, in ballast tanks of ships, or by human influence (intentionally or unintentionally). Discharge by aquarium keepers may play an important role in spread of this species. Rune and Jørgensen (1997) described two examples of intentional releases of *A. filiculoides* plants in Denmark.

Alien status in region

A. filiculoides is an alien plant to Europe and Scandinavia (see table 1). In Germany *A. filiculoides* is common (Birkenbeil 1974, Bernhardt 1991, Kohler 1995, Jaeger and Werner 2002, Kowarik 2003, Hussner and Lösch 2005), but there are no reports on such thick mats as they are reported from other countries (McConnachie *et al.* 2003). Rune and Jørgensen (1997) described *A. filiculoides* from 11 different sites in Denmark. *A.filiculoides* is found in a few localities in Southern Sweden. It is uncertain if *A. filiculoides* is established or if occurrences are incidental. In Poland the species is known from some ephemeral locations in the SW and NE regions (Rostański and Sowa 1986-1987, Wokowycki 1999). In Lithuania *A. filiculoides* was recorded abundantly growing in an exploited peatbog in 1946, later became extinct (Gudžinskas 2000). In

Norway it has been recorded from three different locations; Oslo (1927 and later), Klepp in the SW (1995) and Stokke in the SE (2001). The species is so far apparently not able to survive the winters in Norway.

Country	Not	Not	Rare	Local	Common	Very	Not
	Tound	established				common	known
Austria		Х					
Belgium				Х			
Czech republic							Х
Denmark			Х				
Estonia	Х						
European part of Russia	Х						
Finland	Х						
Faroe Islands	Х						
Germany					Х		
Greenland	Х						
Iceland	Х						
Ireland				Х			
Latvia	Х						
Lithuania		Х					
Netherlands					Х		
Norway		Х					
Poland		Х					
Slovakia							Х
Sweden			Х				

Table 1. The frequency and establishment of *Azolla filiculoides*, please refer also to the information provided for this species at <u>www.nobanis.org/search.asp</u>. Legend for this table: **Not found** - The species is not found in the country; **Not established** - The species has not formed self-reproducing populations (but is found as a casual or incidental species); **Rare** - Few sites where it is found in the country; **Local** - Locally abundant, many individuals in some areas of the country; **Common** - Many sites in the country; **Very common** - Many sites and many individuals; **Not known** - No information was available.

Ecology

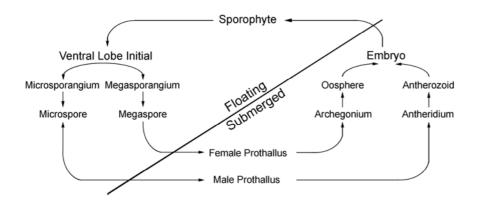
Habitat description

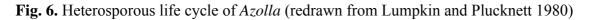
A. *filiculoides* settles in ponds, ditches, water reservoirs, wetlands, channels and slow flowing rivers. A. *filiculoides* can be found in sunny to shady parts of the water bodies. Through its symbiotic association with Anabaena azollae, the floating fern is able to grow in nitrogen-deficient waters. Kitoh *et al.* (1993) observed that less phosphorous can limit the growth of the species. The species grows at best at 15-20°C and high irradiance (Tung and Watanabe 1983, Watanabe and Berja 1983, Janes 1998a). Wong *et al.* (1987) stated that optimum temperature for both nitrogen fixation and oxygen evolution is 25°C. Janes (1998a) reported that plants die under laboratory conditions at temperatures below -4° C. Janes (1998a) described A. *filiculoides* as the most frost tolerant of the Azolla species. Wong *et al.* (1987) reported that A. *filiculoides* withstands field temperatures of -10 to -15° C. Janes (1998a) observed successfully overwintered vegetative plants

in Worcester (UK) where the minimum air temperature reached -10° C. Janes (1998a) described that plants are able to survive encasement in ice for at least one week, but those parts of the plants which protruded above the ice, were killed.

Reproduction and life cycle

A. *filiculoides* has a surface-area doubling time of 7-10 days under favourable conditions. Kitoh *et al.* (1993) observed a doubling of the biomass every 2.2 - 3.4 days under laboratory conditions. The growth rate of *A. filiculoides* increased with increased photoperiod. Janes (1998a, b) investigated the sporulation and germination of *A. filiculoides* and showed that the species sporulates regularly at many sites in Britain, most often between May and November. From Germany sporulating plants are known too (pers. obs.). It seems that sporulation of this species is regulated by the interacting effects of light intensity, photoperiod, temperature, pH and nutrient availability. Janes (1998b) suggested that a thick mat of 8 kg m⁻² fresh biomass may produce 85 000 megasporocarps and 380 000 microsporocarps. In laboratory experiments a maximum of germination was reached at 20°C, but at a constant temperature of 5°C no germination was observed (Janes 1998b). For germination a temperature above 10°C and light are necessary. Temperatures of about – 10°C for at least 18 days had no influence on further germination of the sporocarps. The heterosporous life cycle of the genus *Azolla* is illustrated in Fig. 6.





Dispersal and spread

A. filiculoides can spread locally by waterfowls, water sport tackle (diving, fishing, water skiing etc.) or by discharge from aquarium keepers.

Impact

Affected habitats and indigenous organisms

A. *filiculoides* settles in ponds, ditches, water reservoirs, channels and slow flowing rivers. In some cases the species can be found together with *Lemna minuta*, *Lemna minor* and *Spirodela polyrhiza*. In other cases A. *filiculoides* forms dense monospecific mats. These mats of floating plants can affect the water by eliminating submerged plants and algae (Janes *et al.* 1996), preventing their photosynthesis and blocking oxygen diffusion. Also populations of animals are reduced in the water beneath the mats (Gratwicke and Marshall 2001).

Genetic effects

Janes (1998b) reported that there is some evidence that *A. filiculoides* might have adapted to the British climate since its introduction. Similar adaptations are possible for the population in other countries.

Human health effects

There are no human health effects known.

Economic and societal effects (positive/negative)

The genus *Azolla* is useful in rice fields, because it can assimilate atmospheric nitrogen gas owing to the nitrogen fixation by cyanobacteria (blue green alga) living in the cavities located at the lower side of upper (dorsal) lobes of leaf. By this, *Azolla* is used as a green manure in rice fields in Asia since several decennia (Moore 1969, Mandal *et al.* 1999, Choudhury and Kennedy 2004, De Macale and Vlek 2004, Nayak *et al.* 2004, Kimura 2005). Aside from this fertilizing effect in cultivation of rice, *Azolla* may influence the pH of the water (Vlek *et al.* 2002). Shiomi and Kitoh (2001), Parthasarathy *et al.* (2002) and Reyes and Fermin (2003) described the use of *Azolla* as a feed for animals, particularly for fishes.

In the last years the genus *Azolla* has become more and more important in wastewater treatments to eradicate different metals or to remove nitrogenous compounds from the water (Ghobrial and Siam 1998, Sanyahumi *et al.* 1998, Zhao and Duncan 1998, Costa *et al.* 1999, Zhao *et al.* 1999 a, b, Allison *et al.* 2000, Forni *et al.* 2001a, b, 2002, Cohen-Shoel *et al.* 2002, Oren Benaroya *et al.* 2004, Shiny *et al.* 2004, Gardea *et al.* 2005, Stepniewska *et al.* 2005).

On the other hand, *Azolla* can form such dense and thick mats, that it may be impossible to row a boat through it (Moore 1969). *Azolla* mats can reduce the population of different animals from water beneath the mats (Gratwicke and Marshall 2001), and furthermore submerged plants can be eradicated by shading (Janes *et al.* 1996).

Management approaches

Prevention methods

Prevention methods are not known.

Eradication, control and monitoring efforts

Control options for *A. filiculoides* are limited. Due to a surface-area doubling time of 7-10 days, mechanical control is impractical. Hill and Cilliers (1999) considered manual, mechanical and herbicidal control as undesirable and only small infestations of *Azolla* can be removed manually using fine meshed nets. Barreto *et al.* (2000) described the biological control of *Azolla* with fungi. Hill (1998), Hill and Cilliers (1999) and McConnachie *et al.* (2003, 2004) described a successful biological control of bigger occurrences by the frond-feeding weevil *Stenopelmus rufinasus* in South Africa, where *A. filiculoides* covered dams and water reservoirs.

Education and awareness

No information available.

Knowledge and research

There is a broad knowledge about the biology and physiology of *A. filiculoides*. Since several decennia scientists around the world have investigated the genus *Azolla*. Moore (1969) and Lumpkin and Plucknett (1980) have made excellent reviews of literature. In the last years the control of *A. filiculoides* has gained more and more importance (McConnachie *et al.* 2003, 2004). In addition the research about bioaccumulation and phytoremediation has received high interest in the science of wastewater treatment (Ghobrial and Siam 1998, Sanyahumi *et al.* 1998, Zhao and Duncan 1998, Zhao *et al.* 1999 a, b, Forni *et al.* 2001, 2002, Cohen-Shoel *et al.* 2002, Oren Benaroya *et al.* 2004, Shiny *et al.* 2004, Gardea *et al.* 2005, Stepniewska *et al.* 2005).

Recommendations or comments from experts and local communities

A comprehensive investigation of actual distribution and involved water bodies will be helpful for an estimation of the further spread of this species in our region.

References and other resources

Contact persons

Franz Essl (AT), Umweltbundesamt, Naturschutz, Spittelauer Lände 5, 1090 Wien, Austria E-mail: franz.essl@umweltbundesamt.at

Andreas Hussner (DE), Heinrich-Heine-Universität Düsseldorf, Department of Geobotany, Universitätsstraße 1, DE-40225 Düsseldorf. Tel.: 0049-211-8113683, E-mail: <u>Andreas.Hussner@uni-duesseldorf.de</u>

Melanie Josefsson (SE) Swedish Environmental Protection Agency, SE 106 48 Stockholm, Tel: +46 8 698 1541, E-mail: Melanie.Josefsson@snv.slu.se

Christina Birnbaum (EE), Estonian University of Life Sciences, Institute of Agriculture and Environmental Sciences, Kreutzwaldi 64, Tartu 51014. E-mail: <u>chbirnbaum@yahoo.com</u>

Colette O'Flynn (IE), National Biodiversity Data Centre, WIT West campus, Carriganore, Waterford, Ireland. E-mail: <u>coflynn@biodiversityireland.ie</u>

Dan Wołkowycki (PL) Białystok Technical University, Division of Environmental Protection and Management, ul. Wiejska 45E, 15-351 Bialystok, Poland, Tel. 0048 85 746 9658, E-mail: <u>danwolko@pb.edu.pl</u>

Henrik Jørgensen (DK), Danish Forest and Nature Agency, Ministry of the Environment, Haraldsgade 53, DK-2100 Copenhagen Ø. Phone: +45 3947 2000, E-mail: <u>hjg@sns.dk</u>

Links

Aquatic neophytes - in German

Flora of Northern Ireland - fact sheet on Azolla filiculoides

Canadas Plant Species – Azolla filiculoides incl. distribution map

Biological Control of Red Water Fern in South Africa - report

Azolla in USA

References

- Ahmad, G. (1941): Effect of light intensity and temperature on the growth of Azolla filiculoides. Journal of the Indian Botanical Society 20: 213-226
- Ahmad, G. (1943): Interrelationship between the compensation point, temperature coefficient and growth of *Azolla filiculoides*. Journal of the Indian Botanical Society 22-23: 101-104
- Allison, G., Stagnitti, F., Colville, S., Hill, J. and Coates, M. (2000): Growth of floating aquatic macrophytes in alkaline industrial wastewaters. Journal of Environmental Engineering 126: 1103-1107
- Barreto, R., Charudattan, R., Pomella, A. and Hanada, R. (2000): Biological control of neotropical aquatic weeds with fungi. Crop Protection 19: 697-703
- Bernhardt, K.G. (1991): Zur aktuellen Verbreitung von Azolla filiculoides Lam. (1783) and Azolla caroliniana Willd. (1810) in Nordwestdeutschland. Floristische Rundbriefe 25: 14-19
- Birkenbeil, H. (1974): Azolla filiculoides Lam. im Nordheimer Altrhein. Hessische Floristische Briefe 23: 14-16
- Cohen-Shoel, N., Barkay, Z., Ilzycer, D., Gilath, I. and Tel-Or, E. (2002): Biofiltration of toxic elementary by *Azolla* biomass. Water, Air, and Soil Pollution 135 (1-4): 93-104
- Costa, M.L., Santos, M.C. and Carrapico, F. (1999): Biomass characterization of *Azolla filiculoides* grown in natural ecosystems and wastewater. Hydrobiologia 415: 323-327
- De Macale, M.A.R., Vlek, P.L.G. (2004): The role of *Azolla* cover in improving the nitrogen use efficiency of lowland rice. Plant and Soil 263 (1-2): 311-321
- Ekman, S.R. (1998): Pleistocene pollen stratigraphy from borehole 81/34, Devil's hole area, central North Sea. Quaternary Science Reviews 17: 855-869
- Ekman, S.R. (1999): Early Pleistocene pollen biostratigraphy in the central North Sea. Review of Palaeobotany and Palynology 105: 171-182
- Ferreira, M.T., Catarino, L. and Moreira, I. (1998): Aquatic weed assemblages in an Iberian drainage channel system and related environmental factors. Weed research 38(4): 291-300
- Forni, C., Chen, J., Pancioni, L. and Grilli Caiola, M. (2001a): Evaluation of the fern *Azolla* for growth, nitrogen and phosphorous removal from wastewater. Water research 35 (6): 1592-1598
- Forni, C., Nicolai, M.A. and D'Egidio, M.G. (2001b): Potential of the small aquatic plants *Azolla* and *Lemna* for nitrogenous compounds removal from wastewater. Progress in Water Resources: 315-324
- Forni, C., Cascone, A., Fiori, M. and Migliore, L. (2002): Sulphadimethoxine and Azolla filiculoides Lam.: A model for drug remediation. Water research 36 (13): 3398-3403
- Gardea-Torresdey, J.L., Peralta-Videa, J.R., De La Rosa, G. and Parsone, J.G. (2005): Phytoremediation of heavy metals and study of the metal coordination by X-ray absorption spectroscopy. Coordination Chemistry Reviews 249: 1797-1810
- Ghobrial, M.G. and Siam, E.E. (1998): The use of the water velvet *Azolla filiculoides* in wastewater treatment. Journal of the Chartered Institution of Water and Environmental Management 12 (4): 250-253
- Gratwicke, B. and Marshall, B.E. (2001): The impact of *Azolla filiculoides* Lam. on animal biodiversity in streams in Zimbabwe. African Journal of Ecology 39 (2): 216-218

- Gudžinskas, Z. (2000): Conspectus of alien plant species of Lithuania. 15. *Azollaceae, Pinaceae*, and *Salicaceae*. Botanica Lithuanica, 6 (3): 235–242
- Hill, M.P. (1998): Life history and laboratory host range of *Stenopelmus rufinasus*, a natural enemy for *Azolla filiculoides* in South-Africa. BioControl 43 (2): 215-224
- Hill, M.P. and Cilliers, C.J. (1999): Azolla filiculoides Lamarck (Pteridophyta: Azollaceae), its status in South Africa and control. Hydrobiologia 415: 203-206
- Hussner, A. and Lösch, R. (2005): Alien aquatic plants in a thermally abnormal river and their assembly to neophytedominated macrophyte stands (River Erft, Northrhine-Westphalia). Limnologica 35: 18-30
- Jaeger, E. and Werner, K. (2002): Rothmaler, Exkursionsflora von Deutschland. Band 4, Gefäßpflanzen, kritischer Band, 9. Auflage, Spektrum, Heidelberg/Berlin
- Janes, R. (1998a): Growth and survival of *Azolla filiculoides* in Britain. 1. Vegetative reproduction. New Phytologist 138: 367-376
- Janes, R. (1998b): Growth and survival of Azolla filiculoides in Britain. 2. Sexual reproduction. New Phytologist 138: 377-384
- Janes, R., Eaton, J.W. and Hardwick, K. (1996): The effects of floating mats of *Azolla filiculoides* Lam. and *Lemna minuta* Kunth on the growth of submerged macrophytes. Hydrobiologia 340: 23-26
- Kimura, M. (2005): Populations, community composition and biomass of aquatic organism in the floodwater of rice fields and effects of field management. Soil Science and Plant Nutrition 51 (2): 159-181
- Kitoh, S., Shiomi, N. and Uheda, E. (1993): The growth and nitrogen fixation of Azolla filiculoides Lam. in polluted water. Aquatic botany 46: 129-139
- Kohler, A. (1995): Neophyten in Fließgewässern Beispiele aus Süddeutschland und dem Elsaß. Schriftenreihe für Vegetationskunde 27: 405-412
- Kowarik, I. (2003): Biologische Invasionen: Neophyten und Neozoen in Mitteleuropa. Eugen Ulmer Verlag, Stuttgart, 380 pp.
- Lumpkin, T.A. and Plucknett, D.L. (1980): Azolla: Botany, Physiology, and Use as a Green Manure. Economic Botany 34 (2): 111-153
- Mandal, B., Vlek, P.L.G. and Mandal, L.N. (1999): Beneficial effects of blue-green algae and *Azolla*, excluding supplying nitrogen, on wetland rice fields: A review. Biology and Fertility of Soils 28 (4): 329-342
- McConnachie, A.J., Wit, M.P. de, Hill, M.P. and Byrne, M.J. (2003): Economic evaluation of the successful biological control of *Azolla filiculoides* in South Africa. Biological Control 28: 25-32
- McConnachie, A.J., Hill, M.P., Byrne, M.J. (2004): Field assessment of a frond-feeding weevil, a successful biological control agent of red waterfern, *Azolla filiculoides*, in southern Africa. Biological control 29: 326-331
- Moore, A.W. (1969): Azolla: biology and agronomic significance. Botanical Review 35: 17-35
- Nayak, S., Prasanna, R., Pabby, A., Dominic, T.K. and Singh, P.K. (2004): Effect of urea, blue green algae and *Azolla* on nitrogen fixation and chlorophyll accumulation in soil under rice. ...
- O'Brien, C.E. and Jones, R.L. (2003): Early and Middle Pleistocene vegetation of the Médoc region, southwest France. Journal of Quaternary Science 18 (6): 557-579
- Oren Benaroya, R., Tzin, V., Tel-Or, E. and Zamski, E. (2004): Lead accumulation in the aquatic fern *Azolla filiculoides*. Plant physiology and Biochemistry 42 (7-8): 639-645

- Parthasarathy, R., Kardivel, R. and Kathaperumal, V. (2002): Azolla as a partial replacement for fish meal in broiler rations. Indian Veterinary Journal 79 (2): 144-146
- Reyes, O.S. and Fermin, A.C. (2003): Terrestrial leaf meals or freshwater aquatic fern as potential feed ingredients for farmed abalone *Haliotis asinine* (Linnaeus 1758). Aquaculture Research 34 (8): 593-599
- Rostański, K. and Sowa, R. (1986-1987): Alphabetical list of the ephemerophytes of Poland. Fragmenta Floristica et Geobotanica 31-32 (1-2): 151-203 [in Polish with English summary]
- Rune, F. and Jørgensen, H. (1997): Andemadsbregne (*Azolla* Lamarck) botanik, udbredelse og anvendelse. URT 2: 59-65
- Sanyahumi, D., Duncan, J.R., Zhao, J.R., Van Hille, R. (1998): Removal of lead from solution by the non-viable biomass of the water fern *Azolla filiculoides*. Biotechnology Letters 20: 745-747
- Shiny, K.J., Remani, K.N., Jalaja, T.K. and Sasidharan, V.K. (2004): Removal of chromium by two aquatic pteridophytes. Indian Journal of Environmental Health 46 (3): 249-251
- Shiomi, N. and Kitoh, S. (2001): Culture of *Azolla* in a pond, nutrient composition, and use as a fish feed. Soil Science and Plant Nutrition 47 (1): 27-34
- Stepniewska, Z., Bennicelli, R.P., Balakhnina, T.I., Szajnocha, K., Banach, A. and Wolinska, A. (2005): Potential of *Azolla caroliniana* for the removal of Pb and Cd from wastewaters. International Agrophysics 19 (3): 251-255
- Svenson, H.K. (1944): The New World Species of Azolla. American Fern Journal 34 (3): 69-85
- Tung, H.F. and Watanabe, I. (1983): Differential response of *Azolla-Anabaena* associations to high temperatures and minus phosphorus treatments. New Phytologist 93: 423-431
- Van der Meiden, R. (2006): Heukels' Flora van Nederland, ed. 23. Groningen
- Vlek, P.L.G., Eberhardt, U. and Mie Aung, M. (2002): The role of *Azolla* in lowering the pH of simulated floodwater. Journal of Applied Botany 76 (1-2): 1-7
- Watanabe, I. and Berja, N.S. (1983): The growth of four species of *Azolla* as affected by temperature. Aquatic botany 15: 175-185
- West, R.G. (1953): The occurrence of Azolla in British interglacial deposits. New Phytologist 52: 267-272
- Wołkowycki, D. (1999): Azolla filiculoides (Pteridophyta, Azollaceae) in Poland. Fragmenta Floristica et Geobotanica Series Polonica 6: 165-170 [in Polish with English summary]
- Wong Fong Sang, H.W., Vu, Van Vu, Kijne, J.W., Vu, T.T. and Planque, K. (1987): Use of *Azolla* as a test organism in a growth chamber of simple design. Plant and Soil 99: 219-230
- Zhao, M. and Duncan, J.R. (1998): Removal and recovery of nickel from aqueous solution and electroplating rinse effluent using Azolla filiculoides. Process Biochemistry 33 (3): 249-255
- Zhao, M., Duncan, J.R. and Sanyahumi, D. (1999a): Competitive sorption of multiple heavy metals by Azolla filiculoides. Resource and Environmental Biotechnology 2 (3): 173-183
- Zhao, M., Duncan, J.R. and Van Hille, R.P. (1999b): Removal and recovery of zinc from solution and electroplating effluent using *Azolla filiculoides*. Water Research 33 (6): 1516-1522

Date of creation/modification of this species fact sheet: 25-10-2010